High performance. Delivered.

Precision Agriculture Service Overview

accenture

Strategy | Digital | Technology | Operations

Executive Summary

Many farmers are already investigating the need to change the way in which they farm using Precision Agriculture technologies, however struggle with the immaturity of the fragmented marketplace that has yet failed to bring together an holistic solution that can improve their operational decisions ...

There is a window of opportunity to become a dominate player in this fast moving marketplace by combining the GTM relationships of a strategic partner along with the investments that Accenture is making to develop the Precision Agriculture Service (PAS)



PAS will analyze numerous, diverse data sources in order to create a set of operational decisions that a farmer can take in order to improve the economic output of their farms ...

Copyright © 2014 Accenture All rights reserved.

Opportunity Overview

Market Demand : The majority of farmers that we talked to were already considering some type of precision agriculture technology driven by :-

- · Rising costs of energy, seeds, chemicals, and equipment
- · Variability in weather and climate change leading to increased unpredictability in yields
- · Environmental pressures on use of chemical and water
- The recognition that many operational decisions are made based on "gut feel" and with limited empirical data

Solution Description : Precision Agriculture solutions can bring significant benefit to farmers through a combination of :-

- UAV multispectral images and sensors in the field
- A sophisticated image recognition engine and decision support tool
- Being able to easily view historical data on precise locations within a field
- Integration with other data sources / farming equipment automation solutions from GTM partner

Benefits to Farmer : Based on our analysis we believe an integrated PAS could help a farmer :-

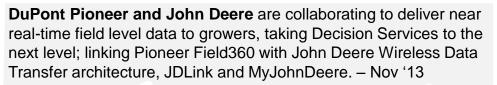
- Reduce their operating expenses by 20%-30%
- Increase their yield by 10%-20%
- Significantly reduce the chances of crop failure
- Reduction in environmental impact / ability to comply with legislation

Barriers to Adoption : There are ~50K crop farms¹ (in the US) who struggle to adopt Precision Agriculture technologies as a result of :-

- No clear dominate market player yet despite the market announcements from key players
- No simple end to end solution that provides day to day operational decision support
- Lack of technical knowledge to integrate existing technologies

Monsanto Bets Nearly \$1 Billion on Big Data Analytics ... paying US\$930 million to acquire the Climate Corporation – Oct '13

BASF announced plans to expand its services and initiatives for growers and agricultural professionals worldwide. This double-digit million euro investment will drive the development of unique, integrated IT tools that will support growers – Dec '14





Monsanto signed a memorandum of understanding with Land O'Lakes Inc.'s WinField, one of its largest distribution partners, to explore connections between Monsanto's integrated farming systems and its recent Climate Corp. acquisition with WinField's R7 Tool. – Jan '14



is to help clients leverage digital technologies to change the way the world farms ...



Current Challenges

The agricultural industry is on the cusp of a disruptive digital revolution that will address a number of the key challenges faced by many farmers and the wider eco system ...

Typical Challenges Faced by Farmers

- Numerous manual processes that take time and still yield imperfect results / data
- Operational data inputs typically available piecemeal with little correlation or decision making insight
- Operational data only available at a very course level of detail, leading to high operational costs / inefficiency
- Operational decisions made based on "hereditary tribal" knowledge and limited empirical historical data
- Limited tracking of historical trends / results
- Inability to capture market opportunities due to lack of accuracy / faith in yield forecasts
- Limited integration with 3rd party labor market and downstream supply chain partners to forecast demand
- Increased vertical integration in the food supply chain causing increased pressure on farmers to differentiate their "commodity" crop

The Precision Agriculture Service (PAS) capitalizes on the dramatic decrease in the cost of high tech sensors, ability to capture granular geo-specific data and ubiquitous connectivity, to bring insight that drives better business decisions ...

Copyright © 2014 Accenture All rights reserved.

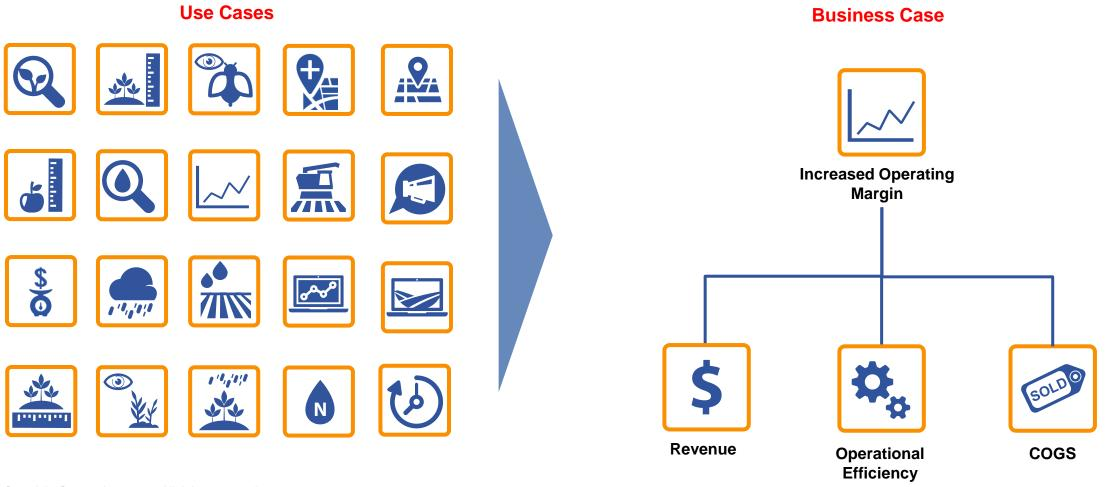
Conceptual Design

The PAS will include the following four components to bring together an end to end service that drives significant business benefit for the farming ecosystem ...



High Level Business Benefits

These use cases are supported by a detailed set of value levers which help drive the business case that increases the operating margin of the average farm ...



Benefits for Respective Parties

The proposed PAS operating model creates significant complimentary benefits for all parties ...

Farmer

- Reduced
 operational costs
- Increased yields
- Increased profitability
- Reduced risk of crop damage
- Increased food safety
- Reduced environmental impact



Strategic Partner

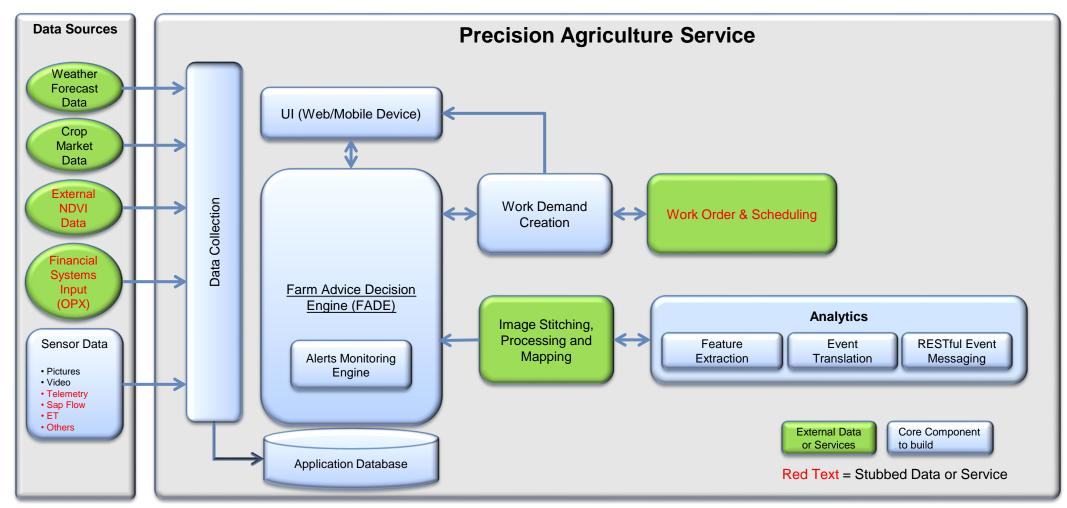
- New revenue stream
- Market differentiation leading to premium pricing of core products
- Integration with existing precision ag investments
- Ability to increase sales of core products
- Increased ability to hedge revenues through greater information on aggregate predicted yields

Accenture

- Ability to create a new business service with repeatable revenue stream
- Grow and differentiate relationship with GTM partner through "sell with" model
- Market differentiation through innovation


The PAS Technology Blueprint


The "working" prototype architecture will leverage existing components and help prove out the technology integration risk well in advance of a production system ...



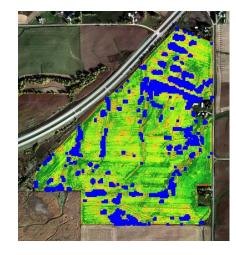
Some early results from image analysis ...

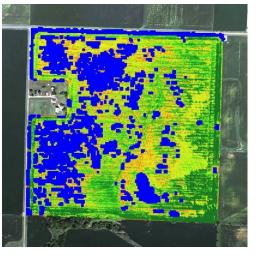
NDVI Images from UAV





Initial Analysis of Problem Areas





Suggested Actions to be taken given other environmental inputs

See demo

Appendix



High performance. Delivered.

Strategy | Digital | Technology | Operations

The Agribusiness Landscape is Evolving

There is a fundamental need to change the way in which the farming industry operates that is being driven by a number of the following factors ...

Farming Technology is Evolving, Challenging

- Delivering increasingly higher yields for growers
- Protection of intellectual property
- The need to both provide and consume agronomic data
- Increasing demand for customer service

Environmental, Health, and Safety Pressures

- Variability in weather and climate change
- Environmental pressures on use of chemical inputs
- Pressure to use less natural resources (land, water)
- Safer and more educated farm labour

Demand for Agronomic and Precision Ag Technology

- Lack of agronomic data to sources for all users
- Growing demand for prescriptive farming
- Data privacy concerns

Supply Chain Challenges

- Rising costs of energy, seeds, chemicals, and equipment
- Poor access to markets, financing, loans & insurance,
- Demand for product traceability

Copyright © 2014 Accenture All rights reserved.





The PAS Prototype: Use Cases

For the PAS prototype, we've selected four key use cases from our complete list which are most representative of situations, equipment, and applications on a broad number of farms in common crop lifecycle stages today.

Overall PAS Use Cases

Visual inspection of crop at more regular intervals and with greater precision	Measuring growth rates (X days point planting) against historical data	Monitoring Invasive insects	Applying different additives (water, pesticide etc) to smaller pieces of and precisey vs entire field	Being able to trace crop back to a smaller plot of land in case of disease distribution and the supply chans
size of fruit	Being able to visuali the additives which have been historical introduced to that crop/ area	effect of disease	Harvesting smaller areas of the field as crop matures at different rates	For certain crop there is a high value associated with being able to market the technology / science behind the crop farming protocols
Being able to define yield more accurately through the economic value of the crop vs weight / size etc	Leveraging sensor arrays to actively monitor extreme weather events in different fields and react before crop failure / detoriation	Deciding where and when to irrigate crop precisely based on vegetation stress	Deciding when to plant based on historical models of exact land area and current soil / moisture conditions	Ability to quickly create accurate detailed topographical models of the land to determine how water / pesticides et will drain / where water logging may happen
Assessing optimal crop density	Monitoring invasive vegetation growth	Ensuring water / chemicals are applied eveny to required areas	Application of nitrogen to specific areas of land based on growth data	

#	Prototype Name	Prototype Description		
1	Equipment Malfunction	Problem detection, there's a circle in your pivot field, or evenly spaced lines. we detected what is likely a clogged spigot or a malfunctioning sprinkler head – irrigation not working correctly		
2	Disease or Insects	Detected a pattern in a crop that is spreading over time – possible disease or infestation		
3	Irrigation	Low rainfall detected by in field weather stations, review current forecast and decide on irrigation plan, assign irrigation activities		
4	Financial Alert	Detected thresholds in commodity pricing on corn or soy beans, project yield and profit based on harvest now or harvest in 4 weeks, suggest plan of action		



PAS Prototype Use Cases*

The PAS Core Application: Components and Definitions

Component Name	Description	
UI (User Interface)	Web pages that allow users to see information and interact with the application and data	
FADE (Farm Advice Decision Engine)	Takes data from sensors, database, analytics and external feeds to provide recommendations and a dashboard of current state of farm agriculture operations	
Work Demand Creation	Allows user to specify automated or manual action to be taken. Provides mechanism to create tickets or kick off an automated machine process.	
Image Stitching Processing & Mapping	Takes data from cameras and camera sensors and creates maps based on pictures of fields and GPS meta data in images. Maps include NDVI, SAVI, and other agriculture indexes evaluating the colors sampled from the images	
Data Collection	Component that collects, transforms, and aggregates various data sources into the application DB and provides data to the application components as they require it for processing.	
Sensor Data	Data from various cameras and agriculture sensors used on farms	
Application Database	Collection of the different data types, history and logging of activity	
Weather Forecast Data	Data feed from sources such as Weather.com or agriculture specific weather reporting services	
Crop Market Data	Commodity pricing data from various crop market reporting sources or services	
External NDVI Data	USDA, university, and or other sources of NDVI data by crop type and location, also historical data not current in system for NDVI evaluations done locally in the past.	
Analytics	Custom analytics services developed by the Accenture labs for evaluating video and images	
Work Order Scheduling	Scheduling, distribution, and monitoring of actions specified by the Work Demand Creation application component.	
Feature Extraction	Preprocessing step in image/video analytics that selects a set of features (feature vector) that could be taken by a recognizer/ classifier function to recognize a pattern.	
Event Translation	Translating raw data from recognizer/classifier in to a standard set of events that could be consumed by other architectural components.	
RESTful Event Messaging	Interfacing the communication between analytics component and all clients that pull analysis output.	